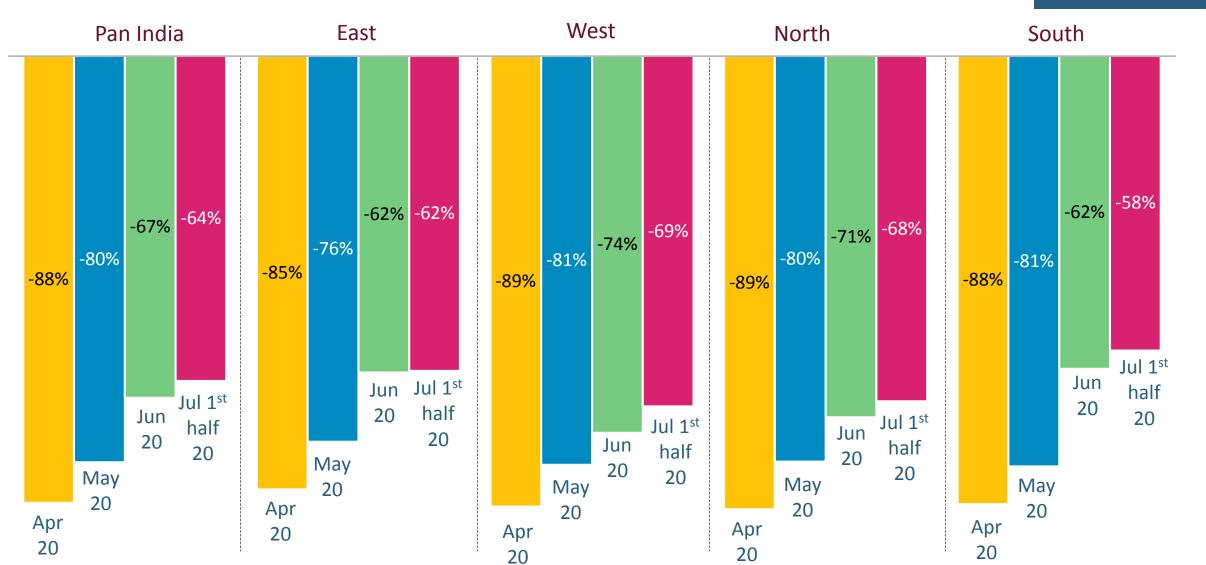


### First half of Jul'20 witnessed -64% degrowth compared to -67% degrowth in Jun'20 at Pan India level





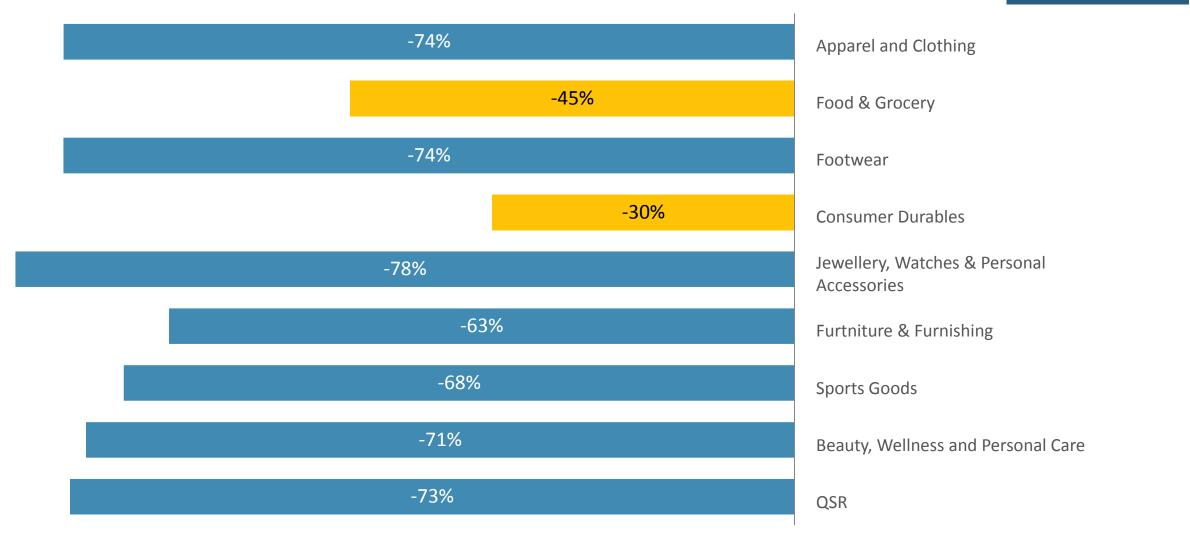


Note: 1) Sample set of Retailers for April & May: 153, June 1st half: 103, June 2nd half: 117, July 1st half: 131 2) Data pertains to 2020 3) Sales loss in corresponding month compared to last year

## A few categories such as Food & Grocery, Consumer Durables continue to indicate signs of recovery



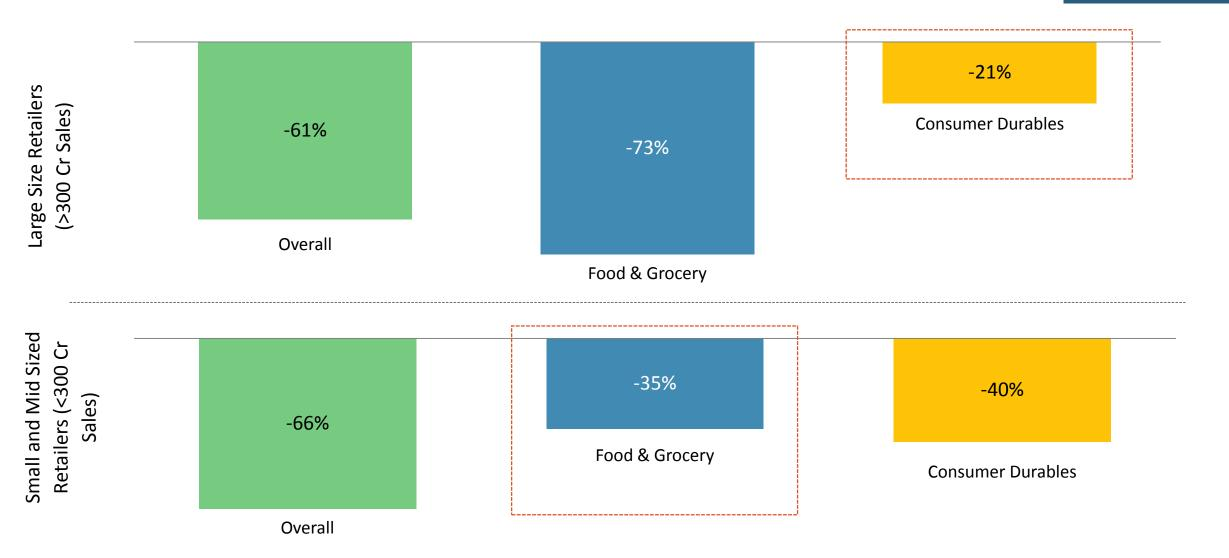
July 1 to July 15, 2020 (Y-o-Y % degrowth)



Consumer durables witnessed -21% degrowth for Large sized Retailers; Food & Grocery witnessed -35% degrowth for Small & Medium sized Retailers



July 1 to July 15, 2020 (Y-o-Y % degrowth)



Note: 1) Sample Set of 131 Retailers; 2) Data pertains to 2020 3) Sales loss in corresponding month compared to last year (July 1, 2020 to July 15, 2020 vs July 1, 2019 to July 15, 2019

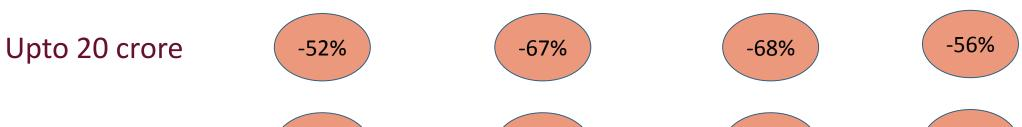


# Appendix

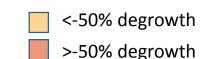
#### Unlock 1.0 - Sales continue to witness degrowth across regions and company sizes

#### Region-wise sales degrowth (%) July 1 to July 15, 2020 (Y-o-Y % degrowth)









South

